### **News Release**

Embargoed for release: Noon Eastern Time 11:00 am Central Time April 16, 2004

Contact: James Pieper 312-322-2387

Federal Reserve Bank of Chicago 230 South LaSalle Street Chicago, IL 60604

2004 Release Dates: May 11 June 10 July 12 August 11 September 9 October 12 November 10 December 9

# **Chicago Fed Midwest Manufacturing Index**

## Midwest Manufacturing Output Rises in February

The Chicago Fed Midwest Manufacturing Index (CFMMI) rose 1.0% in February, to a seasonally adjusted level of 115.6 (1997=100). Revised data show the index was unchanged in January, at 114.4. The Federal Reserve Board's industrial production index for manufacturing (IPMFG) was up 1.0% in February. Regional output in February was 4.6% higher than a year earlier, a larger increase than the 3.4% experienced by the nation.

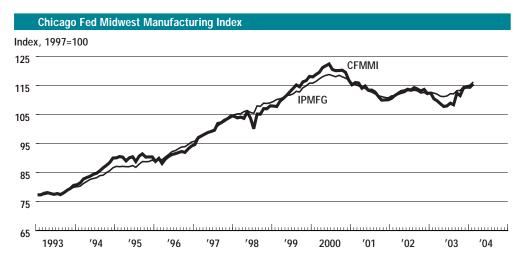
Output in all four CFMMI sub-sectors rose in February. Regional steel sector output posted the strongest gain, rising 2.0% in February. Output for both the Midwest machinery and Midwest resource sectors was up 1.2% in February. Regional auto sector output increased 0.5% in February. Output in all four sub-sectors was above year-earlier levels for the first time since June 2000, the month manufacturing production peaked in the Midwest.

The region's steel sector output rose 2.0% in February, after a 1.1% increase in January. The nation's steel output was up 1.0% in February. The gain in Midwest steel output reflected solid increases in fabricated metal output, up 2.1%, and primary metal output, up 1.8%. Regional steel output was 4.8% above its February 2003 level compared with a 2.1% increase in the nation.

Midwest machinery sector output rose 1.2% in February after a 0.5% decrease in January. The nation's output increased at an identical 1.2% pace in February. Regional machinery output in February was 4.3% above year-earlier levels while national output was up 11.8%.

The Midwest resource sector's output was up 1.2% in February after rising 0.2% in January; the February advance was larger than the nation's 0.9% gain. February increases in regional chemical, food, and wood production were offset slightly by a drop in paper and nonmetallic mineral production. Compared with a year ago, regional resource output was up 1.0% in February while the nation's output was up 2.4%.

Midwest auto manufacturing rose 0.5% in February after falling 0.2% in January. The nation's auto output was up 1.2% in February. Compared with a year earlier, Midwest automotive output was 9.2% higher in February while national output was up 4.3%.



— William A. Strauss • Senior Economist and Economic Advisor • 312-322-8151

The next CFMMI will be released: May 11, 2004 Noon Eastern Time 11:00 am Central Time

FEDERAL RESERVE BANK OF CHICAGO

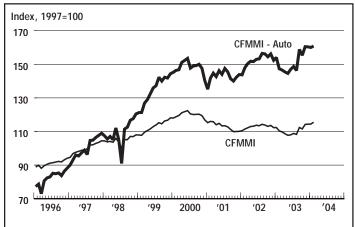
Manufacturing output indexes–February	percent change from			
	1 month ago	3 months ago	1 year ago	
Chicago Fed Midwest Manufacturing Index (CFMMI)	1.0	1.2	4.6	
US Industrial Production-Manufacturing (IPMFG)	1.0	1.4	3.4	

neveent chemics from

nufesturing subout indexes. Estamony

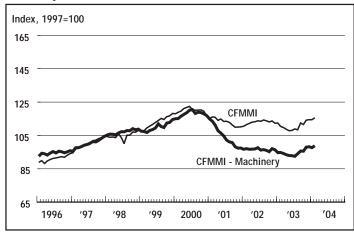
## Tracking Midwest Manufacturing Activity by Sectors — February 2004

### Auto Sector



Auto Sector CFMMI Components:

Plastics and Rubber Products; Transportation Equipment



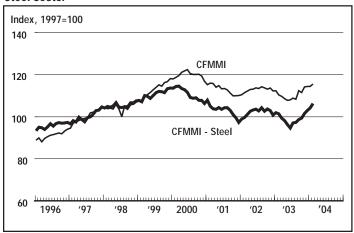
Machinery Sector CFMMI Components:

Machinery; Computer and Electronic Product; Electrical Equipment, Appliance, and Components Manufacturing

	Index, 1997=100			Percent change			
				Monthly			Annual
	Dec 03	Jan 04	Feb 04	Dec 03	Jan 04	Feb 04	Feb 03–Feb 04
CFMMI	114.4	114.4	115.6	0.2	0.0	1.0	4.6
CFMMI - Auto	160.4	160.0	160.9	0.0	-0.2	0.5	9.2
CFMMI - Steel	103.0	104.2	106.3	1.4	1.1	2.0	4.8
CFMMI - Machinery	98.2	97.7	98.8	0.2	-0.5	1.2	4.3
CFMMI - Resource	97.1	97.3	98.4	-0.4	0.2	1.2	1.0
IPMFG	114.9	115.1	116.2	0.3	0.2	1.0	3.4

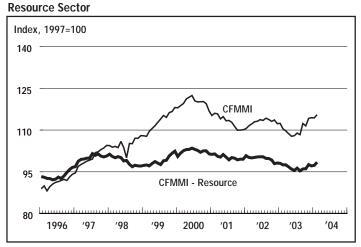
sectors above. These are Furniture and Related Products; Printing and Related Support Activities; Miscellaneous Manufacturing.

### **Steel Sector**



Steel Sector CFMMI Components:

Primary Metal Industries; Fabricated Metal Products



Resource Sector CFMMI Components:

Food; Wood Product; Paper; Chemicals; Nonmetallic Mineral Products

The Chicago Fed Midwest Manufacturing Index (CFMMI) is a monthly estimate of manufacturing output in the region by major industry. The Midwest is defined as the five states comprising the Seventh Federal Reserve District: Illinois, Indiana, Iowa, Michigan, and Wisconsin. The CFMMI is a composite index of 15 manufacturing industries (identified by 3-digit NAICS codes) that uses electrical power and hours worked data to measure monthly changes in regional activity. The CFMMI provides a regional comparison with the manufacturing component of the Industrial Production Index (IPMFG) compiled by the Federal Reserve Board. Although the IPMFG is constructed differently than the CFMMI, it also uses electrical power and hours worked data as measures of industry output for about 60 percent of its total production index.

CFMMI and IPMFG historical data are available on the Federal Reserve Bank of Chicago's Web site at http://www.chicagofed.org

#### **Machinery Sector**