News Release

Embargoed for release: Noon Eastern Time 11:00 am Central Time April 27, 2006

Media Contact: Deborah Baratz deborah.baratz@chi.frb.org 312-322-2387

Federal Reserve Bank of Chicago 230 South LaSalle Street Chicago, IL 60604

2006 Release Dates: May 30, 2006 June 27, 2006 July 27, 2006 August 28, 2006 September 27, 2006 October 30, 2006 November 27, 2006 December 27, 2006

The next CFMMI will be released: May 30, 2006 Noon Eastern Time 11:00 am Central Time

FEDERAL RESERVE BANK OF CHICAGO

Chicago Fed Midwest Manufacturing Index

Midwest Manufacturing Output Rises in March

The Chicago Fed Midwest Manufacturing Index (CFMMI) rose 0.6% in March, to a seasonally adjusted level of 114.9 (2002=100). Revised data show the index rose 0.5% in February, to 114.2. The Federal Reserve Board's industrial production index for manufacturing (IPMFG) rose 0.5% in March. Regional output in March was 5.5% higher than a year earlier, slightly more than the national output's 5.2% increase.

All four regional subsectors expanded in March. Output in the Midwest machinery sector rose 1.4% from its February level. Regional auto production output increased 0.9%. The regional steel output rose 0.6% and resource output increased 0.3% during the same time period.

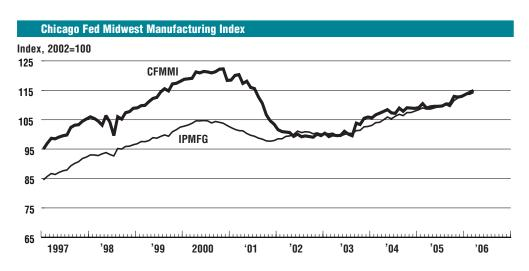
Midwest machinery sector output increased 1.4% in March after falling 0.2% in February. The nation's machinery output rose 1.5% in March. Regional machinery output in March was 9.0% above year-earlier levels while national output was up 14.2%.

Midwest auto sector production rose 0.9% in March after increasing 1.4% in February. The nation's auto output was up 0.7% in March. Compared with a year earlier, Midwest automotive output was 6.1% higher in March and national output was up 6.0%.

The region's steel sector output increased 0.6% in March, after rising 0.5% in February. The nation's steel output rose 0.3% in March. Regional steel output was 5.4% above its March 2005 level compared with a 4.8% increase in the nation.

The Midwest resource sector's output increased 0.3% in March after a February without change. The nation's resource sector's output was up 0.4% in March. Increases in regional chemical, paper, and food production were offset by a decrease in nonmetallic mineral and wood production in March. Compared with a year ago, regional resource output was up 3.4% in March while national output was up 1.8%.

— William A. Strauss • Senior Economist and Economic Advisor • 312-322-8151



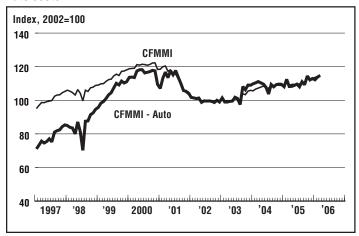
Manufacturing output indexes-March

percent change from

	i monun ago	3 months ago	r year ago	
Chicago Fed Midwest Manufacturing Index (CFMMI)	0.6	1.8	5.5	
US Industrial Production-Manufacturing (IPMFG)	0.5	1.2	5.2	

Tracking Midwest Manufacturing Activity by Sectors — March 2006

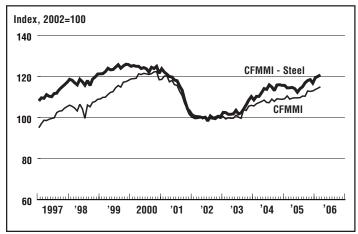
Auto Sector



Auto Sector CFMMI Components:

Plastics and Rubber Products; Transportation Equipment

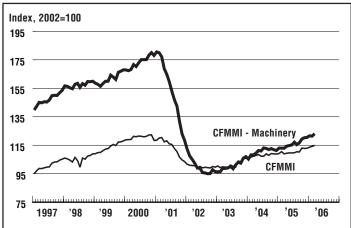
Steel Sector



Steel Sector CFMMI Components:

Primary Metal Industries; Fabricated Metal Products

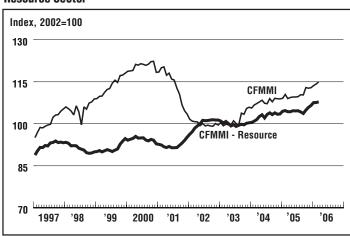
Machinery Sector



Machinery Sector CFMMI Components:

Machinery; Computer and Electronic Products; Electrical Equipment, Appliance, and Components Manufacturing

Resource Sector



Resource Sector CFMMI Components:

Food; Wood Products; Paper; Chemicals; Nonmetallic Mineral Products

Manufacturing Activity: Summary Table

	Index, 2002=100			Percent change			
	Jan 06	Feb 06	Mar 06	Monthly Jan 06 Feb 06 Mar 06		Annual Mar 05–Mar 06	
CFMMI	113.6	114.2	114.9	0.6	0.5	0.6	5.5
CFMMI - Auto	112.2	113.8	114.8	-0.6	1.4	0.9	6.1
CFMMI - Steel	119.4	120.0	120.7	2.3	0.5	0.6	5.4
CFMMI - Machinery	121.7	121.4	123.1	0.9	-0.2	1.4	9.0
CFMMI - Resource	107.6	107.5	107.8	1.0	0.0	0.3	3.4
IPMFG	113.7	113.6	114.2	0.8	-0.1	0.5	5.2

Note: Three of the seventeen industries in the CFMMI are not included in any of the four sectors above. These are Furniture and Related Products; Printing and Related Support Activities; Miscellaneous Manufacturing.

The Chicago Fed Midwest Manufacturing Index (CFMMI) is a monthly estimate of manufacturing output in the region by major industry. The Midwest is defined as the five states comprising the Seventh Federal Reserve District: Illinois, Indiana, Iowa, Michigan, and Wisconsin. The CFMMI is a composite index of 15 manufacturing industries (identified by 3-digit NAICS codes) that uses hours worked data to measure monthly changes in regional activity. The CFMMI provides a regional comparison with the manufacturing component of the Industrial Production Index (IPMFG) compiled by the Federal Reserve Board. Although the IPMFG is constructed differently than the CFMMI, it also uses hours worked data as measures of industry output for about 60 percent of its total production index.

CFMMI and IPMFG historical data are available on the Federal Reserve Bank of Chicago's Web site at http://www.chicagofed.org.