ESSAYS ON ISSUES SEPTEMBER 2020, NO. 446 https://doi.org/10.21033/cfl-2020-446

Chicago Fed Letter

How central bank swap lines affect the leveraged loan market

by Annie McCrone, senior research assistant, Board of Governors of the Federal Reserve System (BOG), Ralf Meisenzahl, senior economist, Federal Reserve Bank of Chicago, Friederike Niepmann, principal economist, BOG, and Tim Schmidt-Eisenlohr, principal economist, BOG

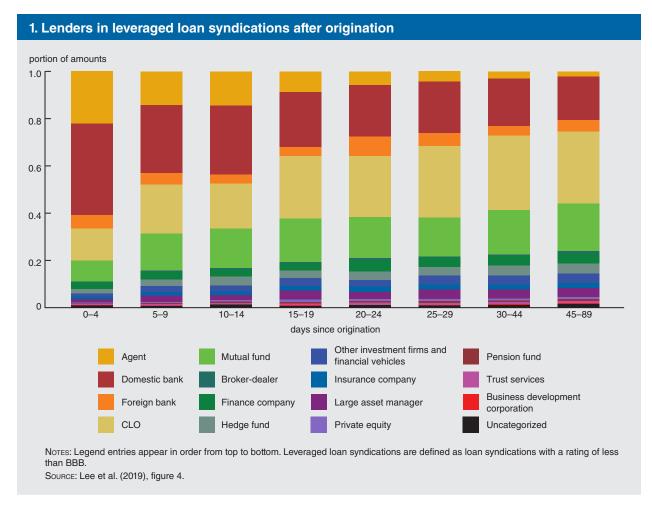
The cost of borrowing U.S. dollars through foreign exchange (FX) swap markets increased significantly at the beginning of the Covid-19 pandemic in February 2020, indicated by larger deviations from covered interest rate parity (CIP).¹ CIP deviations narrowed again when the Federal Reserve expanded its *swap lines* to support U.S. dollar liquidity globally— by enhancing and extending its swap facility with foreign central banks and introducing the new temporary Foreign and International Monetary Authorities (FIMA) repurchase agreement facility for foreign and international monetary authorities.² Recent research by Meisenzahl, Niepmann, and Schmidt-Eisenlohr (2020) shows how wider CIP deviations result in higher borrowing costs for U.S. corporations in the leveraged loan market. In this article, we discuss this finding, which suggests that, besides other channels, the Federal Reserve's initiatives to provide global U.S. dollar liquidity contributed to easier financial conditions for U.S. corporate borrowers.

In this *Chicago Fed Letter*, we document how disturbances in foreign exchange markets related to the international cost of borrowing U.S. dollars affect U.S. corporate borrowers. International

Federal Reserve interventions that reduce the cost of borrowing U.S. dollars internationally through lending U.S. dollars to other central banks can reduce interest rates paid by U.S. corporations. investors depend on foreign exchange markets when participating in the market for U.S. leveraged loans—large, non-investment-grade loans originated by a syndicate of lenders. Using changes in the cost of borrowing dollars during the loan origination process, we show that U.S. corporate borrowers have to pay a higher interest rate if their loans are originated when interna-

tional investors face a higher cost of borrowing U.S. dollars. Federal Reserve interventions that reduce the cost of borrowing U.S. dollars internationally through lending U.S. dollars to other central banks can therefore reduce interest rates paid by U.S. corporations.

The U.S. leveraged loan market is a \$1.2 trillion market in which large U.S. firms, typically with a credit rating below investment grade, obtain funding. Today, the funding for these loans comes primarily from nonbank investors. While banks act as the lead arrangers, they sell a large portion of the loans quickly to other investors, in particular to collateralized loan obligations (CLOs, special-purpose vehicles that invest in leveraged loans) and mutual funds. Figure 1, taken from



Lee, Liu, and Stebunovs (forthcoming) shows a steady decline of the bank holdings (the red and dark orange portions of the bars) and a corresponding increase in nonbank holdings (all the other portions of the bars) of syndicated leveraged loans over the first month after origination.³

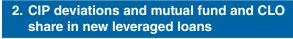
At the same time, foreign banks only hold a small portion of leveraged loans directly. However, it appears that foreign bank and nonbank investors are significant participants in this market through holdings of CLOs and mutual funds. While comprehensive data are difficult to obtain, DeMarco, Liu, and Schmidt-Eisenlohr (2020) estimate that foreign investors hold about 20% of U.S. CLOs.

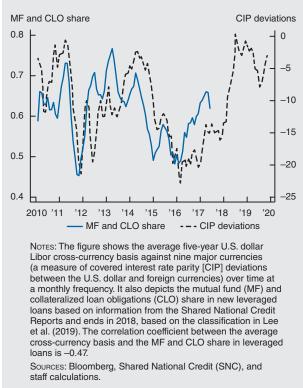
CIP deviations

Foreign investors often fund their investments in U.S. securities through the FX swap market. The relative cost of borrowing U.S. dollars through the FX swap market is reflected in the cross-currency basis. The cross-currency basis is defined as the difference between the cost of borrowing U.S. dollars in the cash market *directly* and the cost of borrowing U.S. dollars *indirectly* by first borrowing in foreign currency and then swapping the foreign currency into U.S. dollars today and back into foreign currency in the future at a price fixed today. Expressed mathematically, the cross-currency basis corresponds to the x_t in the following equation:

$$(1 + y_t^{\$}) = (1 + y_t^{\ast} + x_t) S_t / F_t,$$

where $(1 + y_t^{\$})$ is the cost of borrowing U.S. dollars directly and $(1 + y_t^{\ast})$ is the cost of borrowing foreign currency. $(1 + y_t^{\ast}) S_t/F_t$ reflects the cost of borrowing U.S. dollars by swapping foreign currency into U.S. dollars at the spot exchange rate S_t , and then swapping the U.S. dollars back into foreign currency in the future at the forward rate F_t .





A non-zero cross-currency basis implies the failure of covered interest rate parity (CIP).⁴ When the cross-currency basis is negative, it is cheaper to borrow U.S. dollars directly than to borrow U.S. dollars through the FX swap market. When the cross-currency basis becomes more negative, investments in U.S. securities become less attractive to foreigners without direct access to U.S. dollar funding because for given interest received in U.S. dollars, the actual return to the foreign investor shrinks amid higher funding costs.

Figure 2 displays CIP deviations (the dashed line), measured as the average five-year U.S. dollar Libor cross-currency basis against nine major currencies over time.⁵ Over the past decade, the average cross-currency basis widened significantly (became more negative) at times, most notably in late 2011 and early 2016, and again in February 2020 when the Covid-19 pandemic hit the world economy, as we discuss later.

As figure 2 shows, there is a close connection between CIP deviations and the share of newly originated leveraged loans purchased by mutual

funds and CLOs. When CIP deviations become larger, reflected in a more negative average cross-currency basis, mutual funds and CLOs participate less, presumably because CLO and mutual fund investors find leveraged loans less attractive amid higher hedging/funding costs. When these investors pull away from the market, conditions for U.S. borrowers in the leveraged loan market deteriorate, as we show in the following sections using microdata.⁶

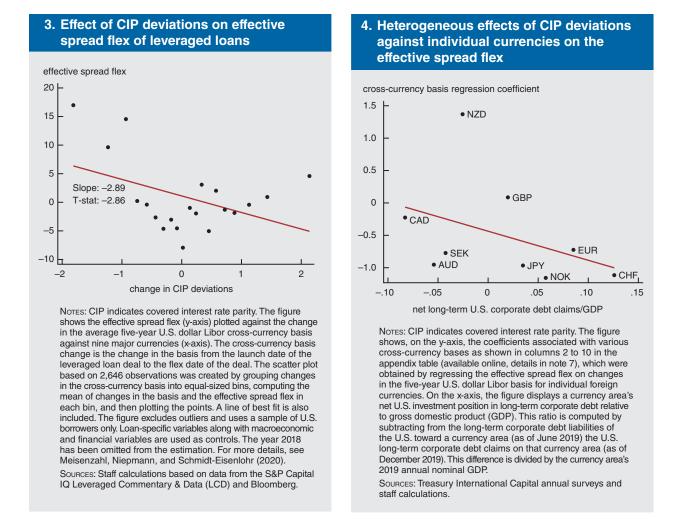
Leveraged loans become more expensive when CIP deviations widen

To identify the effect of CIP deviations on lending terms in the U.S. leveraged loan market, we follow the methodology in Meisenzahl, Niepmann, and Schmidt-Eisenlohr (2020). Specifically, we study price adjustment during the syndication process of leveraged loans based on data from the Standard & Poor's Leveraged Commentary & Data (LCD). These data provide detailed information on so-called flexes, adjustments to the loan terms over the syndication process, including when initial loan terms and final loan terms were fixed.⁷

Using this information, we relate the difference between the final interest rate spread and the initial interest rate spread of a leveraged loan to changes in CIP deviations over the syndication process, which typically takes 12 days. This high-frequency identification avoids issues of borrower selection and lower-frequency confounding macroeconomic factors.

As we said earlier, when the U.S. dollar Libor cross-currency basis becomes more negative, investing in leveraged loans becomes less attractive, all else being equal, for foreign investors that fund these positions in the FX swap market. The resulting lower demand for the loans is reflected in an upward adjustment of the interest rate spread (a positive spread flex), as illustrated in figure 3.

Figure 3, which is a bin scatter plot, shows changes in the average five-year U.S. dollar Libor cross-currency basis against nine major currencies over the syndication period on the x-axis and the effective spread flex, calculated as the interest rate spread flex plus the original issues discount (OID) flex divided by four, on the y-axis.⁸ When CIP deviations widen over the syndication period



(a leftward movement along the x-axis), the effective spread flex increases (an upward movement along the y-axis). A 1 basis point decrease in the average cross-currency basis implies a 2.9 basis points higher effective spread flex—that is, a 2.9 basis point increase in the effective interest rate the borrower pays on the loan. This effect is statistically significant at the 1% level of significance. This result is also shown in the regression table in the online appendix and is robust to alternative regression specifications.⁹

The effect of CIP deviations on borrowing costs is economically meaningful as well. Consider, for example, the period between February 15 and March 14, 2020, in the early phase of the Covid-19 crisis and before the Federal Reserve expanded its swap facilities. In that period, the average CIP deviation increased by 7 basis points, accounting for an increase in borrowing costs of 20 basis points (compared to a mean interest rate spread of 370 basis points). This reflects a 5% increase in the interest rate spread within a month.

Effects of CIP deviations between the U.S. dollar and foreign currencies

A currency area's net U.S. investment position in long-term debt can be seen as a proxy for the extent to which a currency area may rely on FX swap markets to fund its investment in these assets. In line with our narrative, the larger a currency area's net U.S. investment position in long-term corporate debt is, the stronger are the effects of widening CIP deviations between the U.S. dollar and that currency on the interest rate spreads of leveraged loans.

This is illustrated in figure 4. The y-axis of this figure shows the regression coefficients obtained from regressing effective spread flexes on the U.S. Libor cross-currency basis against individual



Feb Mar Aug Jan Mav Jun Jul Apr NOTES: The figure shows the average five-year U.S. dollar Libor cross-currency basis against nine major currencies (a measure of CIP deviations between the U.S. dollar and foreign currencies) over time. The figure highlights two policy actions taken by the Federal Reserve that impacted CIP deviations. On March 15, 2020, the Federal Reserve reduced swap line pricing, leading to a narrowing of CIP deviations. On March 31, it introduced its FIMA repo facility, which also narrowed the deviations. SOURCES: Bloomberg and staff calculations.

currencies separately (columns 2–10 in table A of the online appendix). The x-axis indicates a currency area's net U.S. investment position in long-term corporate debt. Specifically, it shows the differences between a currency area's U.S. long-term corporate debt claims and its corporate debt liabilities toward the United States divided by the currency area's GDP.¹⁰ The negative correlation suggests that CIP deviations against currency areas with a larger net U.S. investment position in long-term corporate debt relative to GDP have stronger effects on spread flexes.

Fed swap lines reduce CIP deviations and borrowing costs

CIP deviations between the U.S. dollar and foreign currencies widened significantly when the Covid-19 pandemic hit the global economy.¹¹ In response, the Federal Reserve and several other central banks announced the expansion and enhancement of U.S. dollar liquidity swap lines in the second half of March 2020. In addition, the

Federal Reserve introduced a new temporary repurchase agreement facility for foreign monetary authorities (the FIMA repo facility). The expanded swap lines were met with strong demand. Subsequently, cross-currency basis spreads stabilized (figure 5).¹²

According to the Federal Reserve, "the dollar liquidity swap lines [have been] designed to help maintain the flow of credit to U.S. households and businesses by reducing risks to U.S. financial markets caused by financial stresses abroad."¹³ Our research summarized in this article suggests that this facility helped, among other things, ease credit conditions for U.S. borrowers in the leveraged loan market.¹⁴

Notes

-6

-8

-10

-12

- ² Details online, https://www.federalreserve.gov/monetarypolicy/fima-repo-facility.htm.
- ³ The figure updates the analogous figure in Lee et al. (2019). Irani et al. (2020) document the increasing importance of nonbank lenders in this market over the past 20 years.
- ⁴ CIP deviations open up arbitrage opportunities that market participants, in particular banks, should take advantage of and arbitrage away. Since the global financial crisis, CIP deviations have become more pronounced, likely because arbitrage activity has become more costly for banks because of changes in regulation, e.g., Du, Tepper, and Verdelhan (2018).
- ⁵ This measure of CIP deviations is commonly used in the literature, for example, in Avdjiev et al. (2019). It matches the average maturity of leveraged loans, which is six years in our sample. The nine currencies included are: AUD (Australian dollar), CAD (Canadian dollar), CHF (Swiss franc), EUR (euro), GBP (pound sterling), JPY (Japanese yen), NOK (Norwegian krone), NZD (New Zealand dollar), and SEK (Swedish krona).
- ⁶ This effect of CIP deviations is distinct from the dollar channel in Meisenzahl, Niepmann, and Schmidt-Eisenlohr (2020), where an appreciation of the U.S. dollar is associated with higher interest rate spreads and smaller loan amounts in the leveraged loan market. As shown in appendix table A, available online, https://www.cesifo.org/en/publikationen/2020/working-paper/dollar-and-corporate-borrowing-costs, changes in CIP deviations explain borrowing costs even when changes in the U.S. dollar are controlled for. See also Niepmann and Schmidt-Eisenlohr

¹ CIP deviations reflect the difference between the cost of borrowing U.S. dollars in the cash market *directly* and the cost of borrowing U.S. dollars *indirectly* by first borrowing in foreign currency and then swapping the foreign currency into U.S. dollars today and back into foreign currency in the future through the FX swap market.

(2019), who find that dollar appreciation is linked to declines in the demand for U.S. loans by institutional investors, lower secondary market prices for loans, and reduced C&I (commercial and industrial) lending by U.S. banks.

- ⁷ For an overview of the syndication process, see figure A in the appendix to this article, available online, https://www.chicagofed.org/~/media/publications/chicago-fed-letter/2020/cfl446-appendix-pdf.pdf, and detailed explanations in Bruche, Malherbe, and Meisenzahl (forthcoming).
- ⁸ The original issues discount is the difference between the agreed loan amount and the loan amount that is actually dispersed. We divide this difference by four, which corresponds to the average effective maturity in years of leveraged loans (taking into account that loans are sometimes repaid early). For more information, see Meisenzahl, Niepmann, and Schmidt-Eisenlohr (2020).
- ⁹ For individual currencies, the effect is smaller and close to 1 basis point, as shown in table A of the online appendix. The regression specification shown in column 1 of the table includes several fixed effects, unlike the regression equation that underlies figure 3. This explains the slight difference between regression coefficients.
- ¹⁰Information is from Treasury International Capital (TIC) and is as of June 2019 for the U.S. long-term corporate debt claims of a currency area, and as of December 2019 for a currency area's long-term corporate debt liabilities toward the United States.
- ¹¹Liao and Zhang (2020) document that cross-currency bases became more negative in February and March 2020 for currency areas with larger positive net foreign investment positions.
- ¹²Figure 5 shows again the average five-year U.S. dollar Libor cross-currency basis against nine major currencies. Movements in shorter-term cross-currency bases (for example, the three-month U.S. dollar Libor cross-currency bases against the euro and Japanese yen) were more pronounced in the beginning of the year and have sustainably improved. See Board of Governors of the Federal Reserve System (2020a).
- ¹³Board of Governors of the Federal Reserve System (2020b).
- ¹⁴Cetorelli, Goldberg, and Ravazzolo (2020) highlight that the central banks swap lines helped foreign banks in the United States meet the increased funding needs of their U.S.-based clients. Foreign parent banks borrowed U.S. dollars from their central banks and channeled the liquidity to their U.S. branches and subsidiaries.

References

Avdjiev, Stefan, Wenxin Du, Cathérine Koch, and Hyun Song Shin, 2019, "The dollar, bank leverage, and deviations from covered interest parity," *American Economic Review: Insights*, Vol. 1, No. 2, September, pp. 193–208. Crossref, https://doi.org/10.1257/aeri.20180322

Board of Governors of the Federal Reserve System, 2020a, "Federal Reserve tools to lessen strains in global dollar funding markets," box in *Financial Stability Report*, Washington, DC, May, pp. 16–18, available online, https://www.federalreserve.gov/publications/files/financial-stability-report-20200515.pdf.

Board of Governors of the Federal Reserve System, 2020b, "Swap lines FAQs," press release, Washington, DC, updated April 3 (originally issued March 19, 2020), available online, https://www.federalreserve.gov/newsevents/pressreleases/swap-lines-faqs.htm.

Bruche, Max, Frederic Malherbe, and Ralf R. Meisenzahl, forthcoming, "Pipeline risk in leveraged loan syndication," *Review of Financial Studies*. Crossref, https://doi.org/10.1093/rfs/hhaa029

Cetorelli, Nicola, Linda S. Goldberg, and Fabiola Ravazzolo, 2020, "How Fed swap lines supported the U.S. corporate credit market amid COVID-19 strains," *Liberty Street Economics*, Federal Reserve Bank of New York, June 12, available online, https://libertystreeteconomics.newyorkfed.org/2020/06/ how-fed-swap-lines-supported-the-us-corporate-credit-market-amid-covid-19-strains.html.

DeMarco, Laurie, Emily Liu, and Tim Schmidt-Eisenlohr, 2020, "Who owns U.S. CLO securities? An update by tranche," FEDS Notes, Board of Governors of the Federal Reserve System, June 25. Crossref, https://doi.org/10.17016/2380-7172.2592

Du, Wenxin, Alexander Tepper, and Adrien Verdelhan, 2018, "Deviations from covered interest rate parity," *Journal of Finance*, Vol. 73, No. 3, June, pp. 915–957. Crossref, https://doi.org/10.1111/jofi.12620

Irani, Rustom M., Rajkamal Iyer, Ralf R. Meisenzahl, and José-Luis Peydró, 2020, "The rise of shadow banking: Evidence from capital regulation," *Review of Financial Studies*. Crossref, https://doi.org/10.1093/rfs/hhaa106

Lee, Seung Jung, Dan Li, Ralf R. Meisenzahl, and Martin J. Sicilian, 2019, "The U.S. syndicated term loan market: Who holds what and when?," FEDS Notes, Board of Governors of the Federal Reserve System, November 25. Crossref, https://doi.org/10.17016/2380-7172.2473

Lee, Seung Jung, Lucy Qian Liu, and Viktors Stebunovs, forthcoming, "Risk-taking spillovers of U.S. monetary policy in the global market for U.S. dollar corporate loans," *Journal of Banking & Finance*. Crossref, https://doi.org/10.1016/j.jbankfin.2019.05.006

Liao, Gordon Y., and Tony Zhang, 2020, "The hedging channel of exchange rate determination," Board of Governors of the Federal Reserve System, working paper, May. Crossref, https://doi.org/10.2139/ssrn.3612395

Meisenzahl, Ralf, Friederike Niepmann, and Tim Schmidt-Eisenlohr, 2020, "The dollar and corporate borrowing costs," Centre for Economic Policy Research, discussion paper, No. DP14892, June, available by subscription, https://papers.ssrn.com/sol3/papers.cfm?abstract_id=3628215.

Niepmann, Friederike, and Tim Schmidt-Eisenlohr, 2019, "Institutional investors, the dollar, and U.S. credit conditions," International Finance Discussion Papers, Board of Governors of the Federal Reserve System, No. 1246, April. Crossref, https://doi.org/10.17016/IFDP.2019.1246

Charles L. Evans, President; Anna L. Paulson, Executive Vice President and Director of Research; Daniel G. Sullivan, Executive Vice President, outreach programs; Spencer Krane, Senior Vice President and Senior Research Advisor; Sam Schulhofer-Wohl, Senior Vice President, financial policy; Gene Amromin, Vice President, finance team; Alessandro Cocco, Vice President, markets team; Jonas D. M. Fisher, Vice President, macroeconomic policy research; Leslie McGranahan, Vice President, regional research; Daniel Aaronson, Vice President, microeconomic policy research, and Economics Editor; Helen Koshy and Han Y. Choi, Editors; Julia Baker, Production Editor; Sheila A. Mangler, Editorial Assistant.

Chicago Fed Letter is published by the Economic Research Department of the Federal Reserve Bank of Chicago. The views expressed are the authors' and do not necessarily reflect the views of the Federal Reserve Bank of Chicago or the Federal Reserve System.

© 2020 Federal Reserve Bank of Chicago *Chicago Fed Letter* articles may be reproduced in whole or in part, provided the articles are not reproduced or distributed for commercial gain and provided the source is appropriately credited. Prior written permission must be obtained for any other reproduction, distribution, republication, or creation of derivative works of *Chicago Fed Letter* articles. To request permission, please contact Helen Koshy, senior editor, at 312-322-5830 or email Helen.Koshy@chi.frb.org. *Chicago Fed Letter* and other Bank publications are available at https://www.chicagofed.org.

ISSN 0895-0164