Appendix for CFL No. 435

by Daniel Aaronson, Luojia Hu, and Aastha Rajan

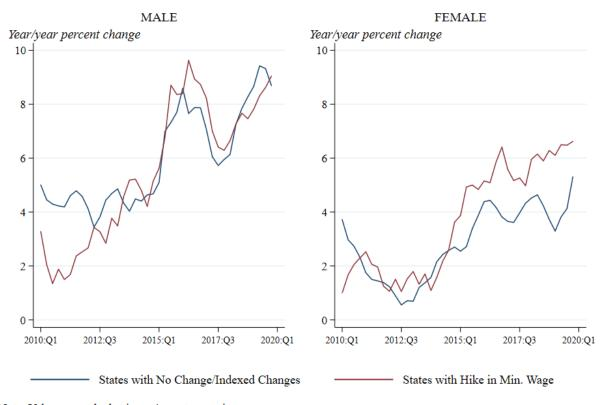


Figure A1. Bottom-quartile median real wage growth, by gender

Note: Values smoothed using a 4 quarter moving average. Source: Authors' calculations based on data from the *Current Population Survey*.

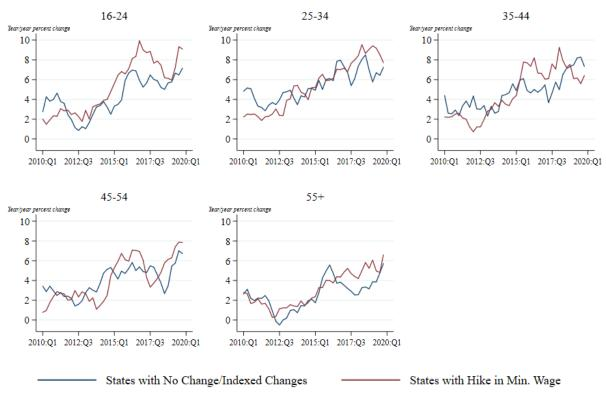


Figure A2. Bottom-quartile median real wage growth, by age group

Note: Values smoothed using a 4 quarter moving average.

Source: Authors' calculations based on data from the Current Population Survey.

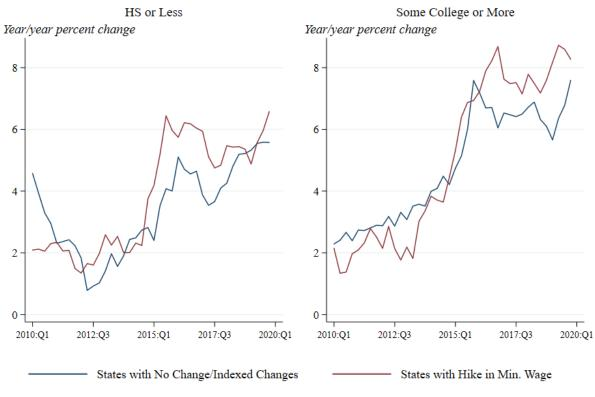
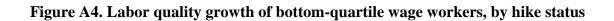


Figure A3. Bottom-quartile median real wage growth, by education

Note: Values smoothed using a 4 quarter moving average. Source: Authors' calculations based on data from the *Current Population Survey*.





Note : Values smoothed using 3 year moving average Source : Authors' calculations based on data from the *Current Population Survey*.