### **News Release**

Embargoed for release: Noon Eastern Time 11:00 am Central Time May 30, 2006

Media Contact: Deborah Baratz deborah.baratz@chi.frb.org 312-322-2387

Federal Reserve Bank of Chicago 230 South LaSalle Street Chicago, IL 60604

2006 Release Dates: June 27, 2006 July 27, 2006 August 28, 2006 September 27, 2006 October 30, 2006 November 27, 2006 December 27, 2006

The next CFMMI will be released: June 27, 2006 Noon Eastern Time 11:00 am Central Time

### FEDERAL RESERVE BANK OF CHICAGO

# **Chicago Fed Midwest Manufacturing Index**

## Midwest Manufacturing Rises in April

The Chicago Fed Midwest Manufacturing Index (CFMMI) rose 0.6% in April, to a seasonally adjusted level of 116.5 (2002=100). Revised data shows the index rose 0.8% in March, to 115.8. The Federal Reserve Board's industrial production index for manufacturing (IPMFG) rose 0.7% in April. Regional output in April was 6.3% higher than a year earlier, slightly higher than the national output's 5.9% increase.

Two of the four regional subsectors expanded in April. Output in the Midwest machinery sector rose a very strong 2.3% in April and resource output increased 1.2% during the same time period. The regional steel output was unchanged in April, while regional auto production output decreased 0.5%.

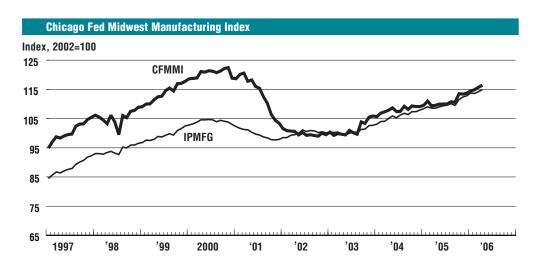
Midwest machinery sector output increased 2.3% in April after rising 1.7% in March. The nation's machinery output rose 1.8% in April. Regional machinery output in April was 11.7% above year-earlier levels while national output was up 15.1%.

The Midwest resource sector's output increased 1.2% in April after an increase of 0.6% in March. The nation's resource sector's output was up 0.7% in April. Increases in regional chemical, paper, nonmetallic mineral, and food production were somewhat offset by a decrease in wood production in April. Compared with a year ago, regional resource output was up 4.9% in April while national output was up 2.4%.

The region's steel sector output was unchanged in April, after rising 0.6% in March. The nation's steel output rose 0.8% in April. Regional steel output was 6.1% above its April 2005 level compared with a 6.3% increase in the nation.

Midwest auto sector production fell 0.5% in April after increasing 0.7% in March. The nation's auto output was up 0.1% in April. Compared with a year earlier, Midwest automotive output was 5.5% higher in April and national output was up 6.2%.

— William A. Strauss • Senior Economist and Economic Advisor • 312-322-8151



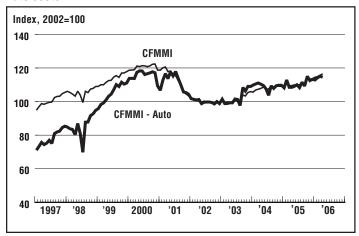
#### Manufacturing output indexes-April

#### percent change from

	i monui ago	3 months ago	i year ago	
Chicago Fed Midwest Manufacturing Index (CFMMI)	0.6	1.7	6.3	
US Industrial Production-Manufacturing (IPMFG)	0.7	1.1	5.9	

## Tracking Midwest Manufacturing Activity by Sectors — April 2006

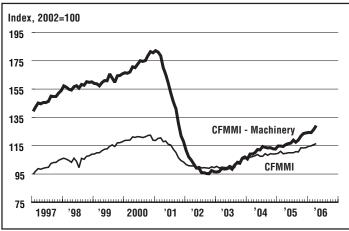
#### **Auto Sector**



Auto Sector CFMMI Components:

Plastics and Rubber Products; Transportation Equipment

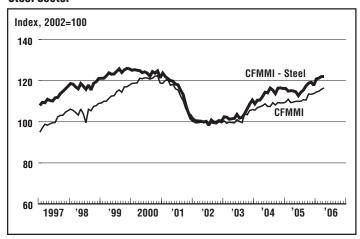
### **Machinery Sector**



Machinery Sector CFMMI Components:

Machinery; Computer and Electronic Products; Electrical Equipment, Appliance, and Components Manufacturing

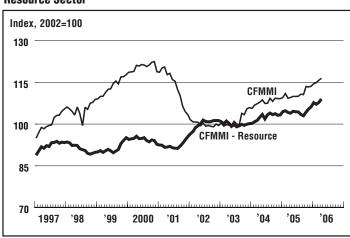
#### **Steel Sector**



Steel Sector CFMMI Components:

Primary Metal Industries; Fabricated Metal Products

#### **Resource Sector**



Resource Sector CFMMI Components:

Food; Wood Products; Paper; Chemicals; Nonmetallic Mineral Products

#### **Manufacturing Activity: Summary Table**

	Index, 2002=100			Percent change			
	Feb 06	Mar 06	Apr 06	Monthly Feb 06 Mar 06 Apr 06		Annual Apr 05–Apr 06	
CFMMI	114.9	115.8	116.5	0.3	8.0	0.6	6.3
CFMMI - Auto	114.2	115.1	114.5	1.2	0.7	-0.5	5.5
CFMMI - Steel	121.2	122.0	122.0	0.3	0.6	0.0	6.1
CFMMI - Machinery	124.2	126.4	129.3	-0.1	1.7	2.3	11.7
CFMMI - Resource	107.1	107.8	109.0	-0.6	0.6	1.2	4.9
IPMFG	113.6	114.2	115.0	-0.2	0.5	0.7	5.9

Note: Three of the seventeen industries in the CFMMI are not included in any of the four sectors above. These are Furniture and Related Products; Printing and Related Support Activities; Miscellaneous Manufacturing.

The Chicago Fed Midwest Manufacturing Index (CFMMI) is a monthly estimate of manufacturing output in the region by major industry. The Midwest is defined as the five states comprising the Seventh Federal Reserve District: Illinois, Indiana, lowa, Michigan, and Wisconsin. The CFMMI is a composite index of 15 manufacturing industries (identified by 3-digit NAICS codes) that uses hours worked data to measure monthly changes in regional activity. The CFMMI provides a regional comparison with the manufacturing component of the Industrial Production Index (IPMFG) compiled by the Federal Reserve Board. Although the IPMFG is constructed differently than the CFMMI, it also uses hours worked data as measures of industry output for about 60 percent of its total production index.

CFMMI and IPMFG historical data are available on the Federal Reserve Bank of Chicago's Web site at http://www.chicagofed.org.