

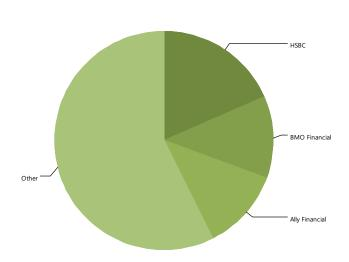
Total Assets of U.S. Top Tier BHCs

JPMorgan Chase

Bank of America

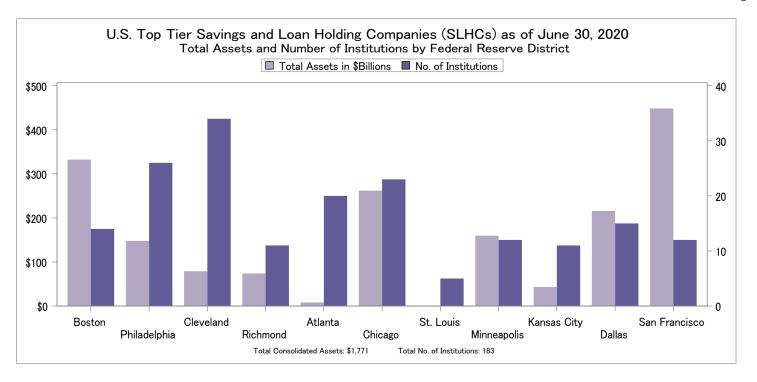
Citigroup

Total Assets of Seventh District Top Tier BHCs



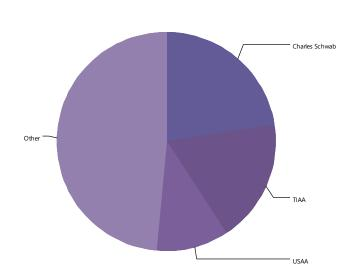
U.S. Top Tier BHCs	Total Assets	Percent	District
JPMorgan Chase	\$3,213	14%	New York
Bank of America	\$2,742	12%	Richmond
Citigroup	\$2,233	10%	New York
Top 3 Subtotal	\$8,188	35%	
Other	\$15,218	65%	
Total	\$23,406	100%	

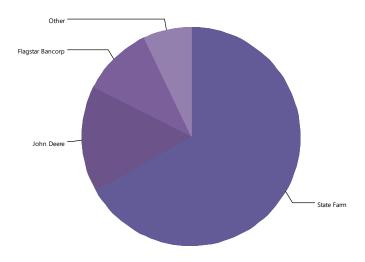
Seventh District Top Tier BHCs	Total Assets	Percent	Rank
HSBC	\$283	18%	13
BMO Financial	\$187	12%	17
Ally Financial	\$184	12%	18
Top 3 Subtotal	\$654	43%	
Other	\$883	57%	
Total	\$1,538	100%	



Total Assets of U.S. Top Tier SLHCs

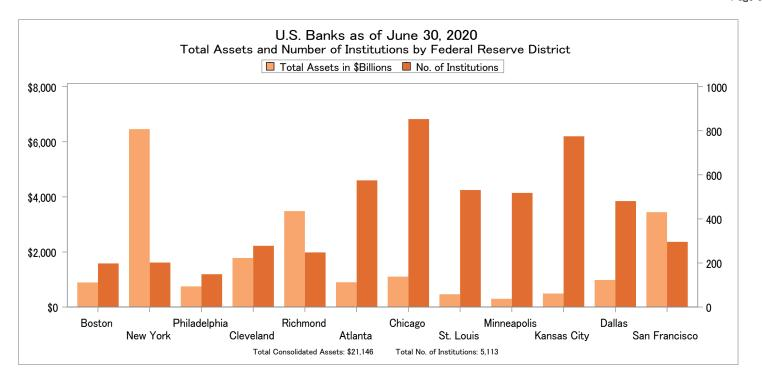
Total Assets of Seventh District Top Tier SLHCs





U.S. Top Tier SLHCs	Total Assets	Percent	District
Charles Schwab	\$400	23%	San Francisco
TIAA	\$321	18%	Boston
USAA	\$190	11%	Dallas
Top 3 Subtotal	\$911	51%	
Other	\$860	49%	
Total	\$1,771	100%	

Seventh District Top Tier SLHCs	Total Assets	Percent	Rank
State Farm	\$175	67%	4
John Deere	\$41	16%	8
Flagstar Bancorp	\$27	10%	9
Top 3 Subtotal	\$243	93%	
Other	\$18	7%	
Total	\$262	100%	



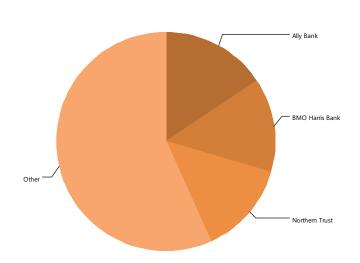
Total Assets of U.S. Banks

JPMorgan Chase

Bank of America

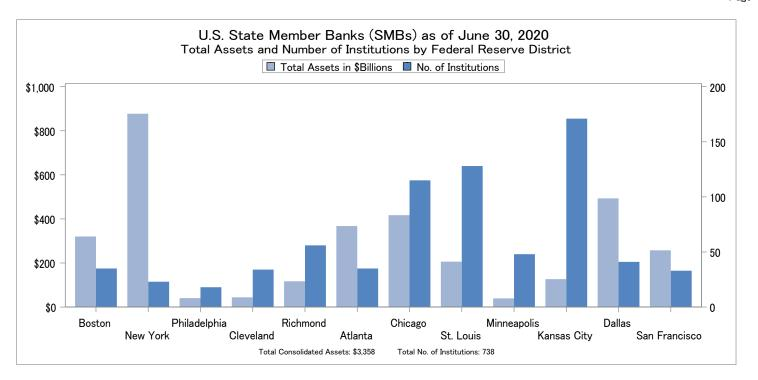
Wells Fargo

Total Assets of Seventh District Banks



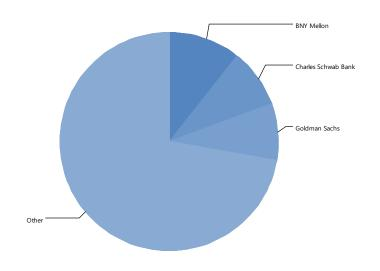
U.S. Top Tier Banks	Total Assets	Percent	District
JPMorgan Chase	\$2,821	13%	New York
Bank of America	\$2,162	10%	Richmond
Wells Fargo	\$1,800	9%	San Francisco
Top 3 Subtotal	\$6,783	32%	
Other	\$14,364	68%	
Total	\$21,146	100%	

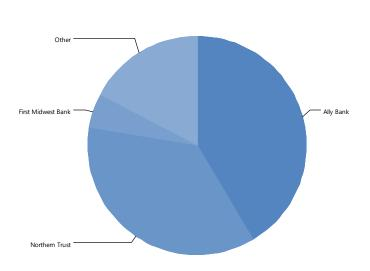
Seventh District Top Tier Banks	Total Assets	Percent	Rank
Ally Bank	\$173	16%	17
BMO Harris Bank	\$153	14%	20
Northern Trust	\$151	14%	21
Top 3 Subtotal	\$477	43%	
Other	\$628	57%	
Total	\$1,105	100%	



Total Assets of U.S. SMBs

Total Assets of Seventh District SMBs





U.S. Top Tier SMBs	Total Assets	Percent	District
BNY Mellon	\$358	11%	New York
Charles Schwab Bank	\$292	9%	Dallas
Goldman Sachs	\$283	8%	New York
Top 3 Subtotal	\$933	28%	
Other	\$2,425	72%	
Total	\$3,358	100%	

Seventh District Top Tier SMBs	Total Assets	Percent	Rank
Ally Bank	\$173	41%	5
Northern Trust	\$151	36%	6
First Midwest Bank	\$21	5%	26
Top 3 Subtotal	\$345	83%	
Other	\$72	17%	
Total	\$417	100%	